

Date: 22/Jan/2016

# **Overall Information**

#### Table1- Overall Information

Table Overall Information		
Vehicle plate number	85423	
CPK data logger number	LN: 001505, DN: 2001, Sim Number+989218469621	
Bus line	Number 4 (south to north bus line)	
Bus Terminals	South Bus Terminal - Park Way Bus Tehran Terminal	
Total path distance	22.8 km	
DPF producer company	HJS_02 (active system with FBC – electrical heater)	
Installation date	19/Feb/2015	
Report period	01/Dec/2015- 15/Dec/2015 (fifteen days)	
K value - DPF upstream	1.85 [1/m]	
K value – DPF downstream	0.02 [1/m]	

### Table 2- DPF Maintenance History

Filter maintenance date	DPF has been working from installation date until now without any cleaning.
Dosing status	Dosing value has been kept constant from installation date until now.



Date: 22/Jan/2016

Table 3- Fuel and Additive Consumption Information

Bus mileage (from DPF installation date)	50019 km
Bus mileage over the period	2088 km
Working days over the period	14 days
Stop days	1 day
Data logger working days	14 days
Working hours over the period	198 hours 56 minutes
Average working hours per day (including stop days)	13 hours 15 minutes
Bus average speed	10.50 km/hr
idle speed time to all working time ration	59.31 %
Total Bus fuel consumption over the period	1200 lit
Fuel consumption per hour	6.03 lit/hr
Average fuel consumption	0.57 lit/km
Total Bus additive consumption over the period	0.570 lit
Average additive consumption	273 cc/km
Additive consumption to fuel ration	475 cc/1000lit



Date: 22/Jan/2016

### **Temperature, Pressure and Engine Speed Overview**

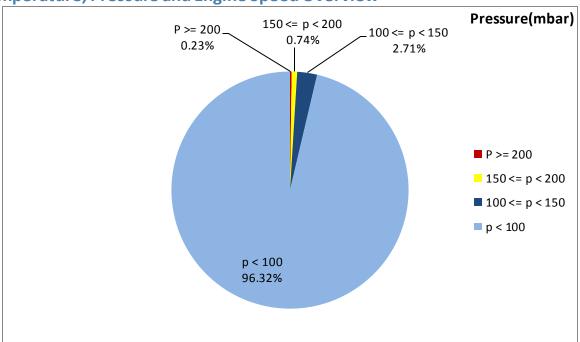


Figure 1- Pressure distribution over the working hours

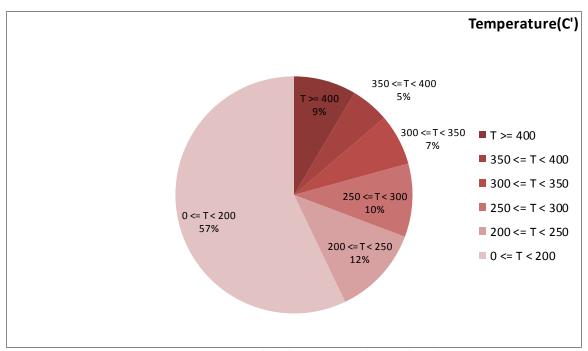


Figure 2-Temperature distribution over the working hours



Date: 22/Jan/2016

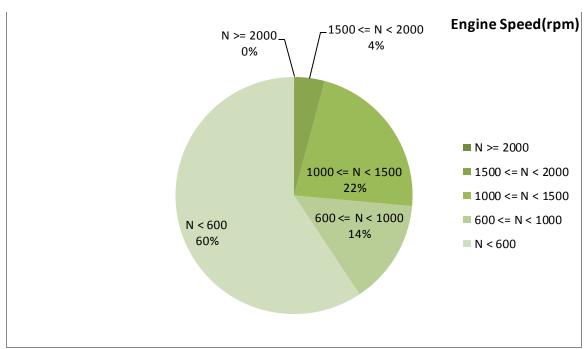


Figure 3- Engine speed distribution over the working hours

#### Table 4- Mean values

Mean temperature (C)	Mean pressure(mbar)	Mean engine speed(rpm)
215.1	22.82	775

#### Table 5- Mean values without idling

Mean temperature (C)	Mean pressure (mbar)	Mean engine speed(rpm)
299.58	42.83	1110

#### Table 6- Max-min values

Max-min temperature(C)	Max-min pressure (mbar)	Max-min engine speed (rpm)
642-50	258-0	2144-256



Date: 22/Jan/2016

# **Detailed Pressure Analysis**

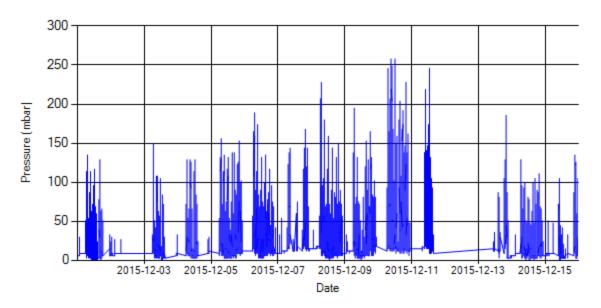


Figure 4- Pressure distribution over the period

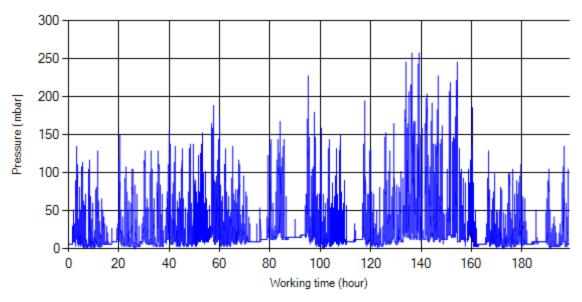


Figure 5- Pressure vs. working hours

Notice: backpressure distribution was shown into two diagrams. As obvious in figure 5, stopworking periods were eliminated and pressure was displayed along working hours.



Date: 22/Jan/2016

# **Detailed Temperature Analysis**

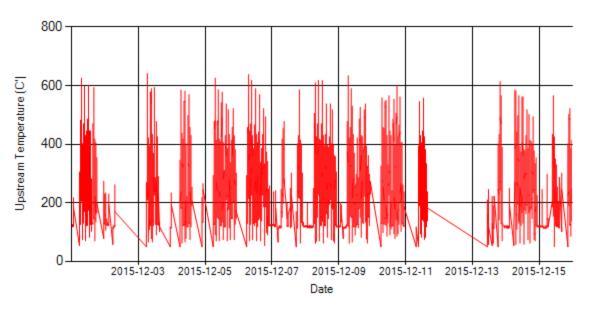


Figure 6- Temperature distribution over the period

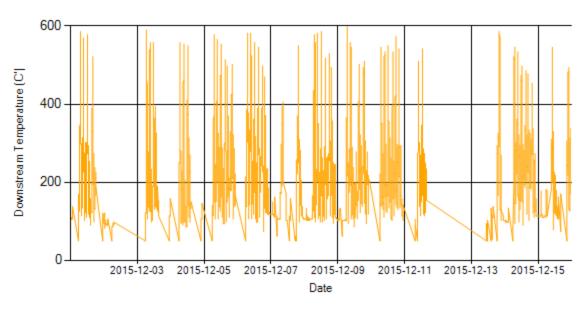


Figure 7- Temperature distribution over the period



Date: 22/Jan/2016

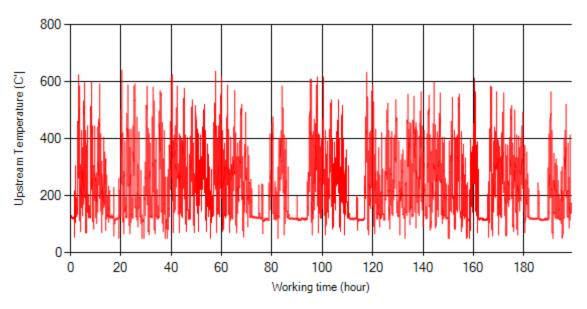


Figure 8- Temperature vs. working hours

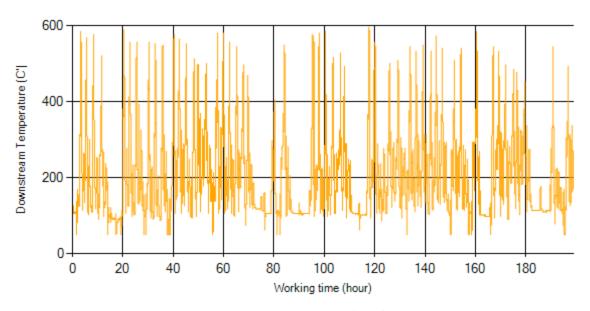


Figure 9- Temperature vs. working hours



Date: 22/Jan/2016

## **Engine Speed Diagrams**

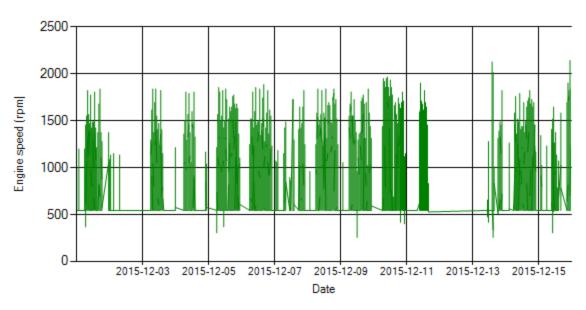


Figure 10- Engine speed distribution over the period

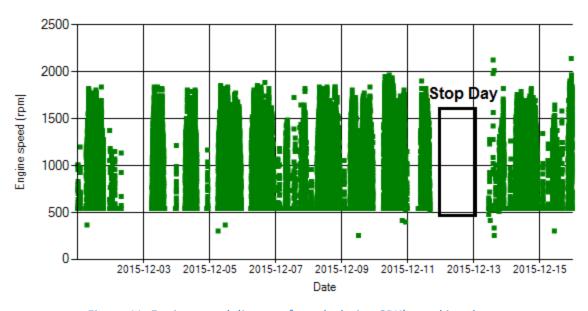


Figure 11- Engine speed diagram for calculating CPK's working days



Date: 22/Jan/2016

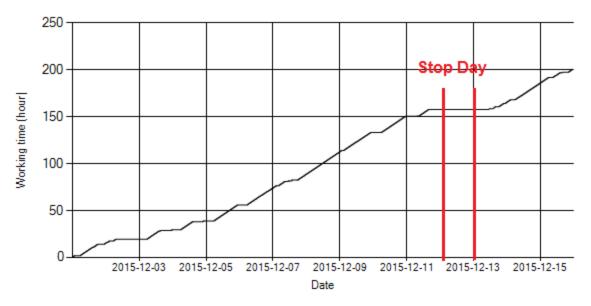


Figure 12- Time diagram for calculating CPK's working days

Notice: Data logger sampling time can be calculated from Figure 12. The lines parallel with Date axis show days without data logger data.

## **Pressure-Engine Speed diagrams**

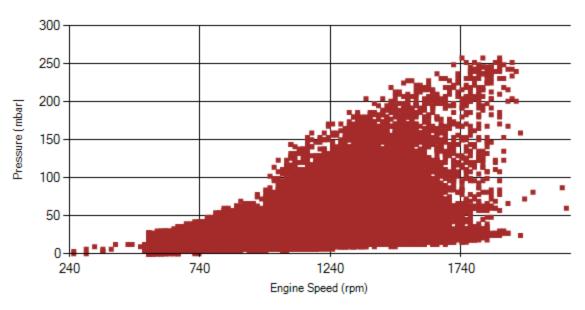


Figure 13- Pressure against engine speed



Date: 22/Jan/2016

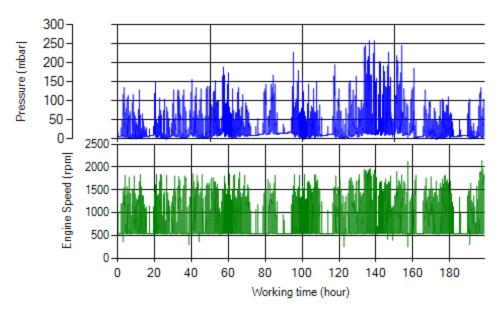


Figure 14- P, N distribution vs. working hours

# **Temperature-Engine Speed diagrams**

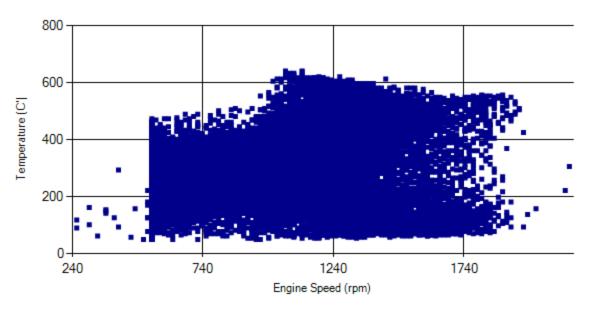


Figure 15- Temperature against engine speed



Date: 22/Jan/2016

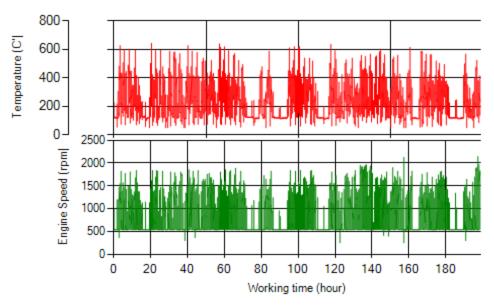


Figure 16- T, N distribution vs. working hours

### **Filter Operation Analysis**

- As depicted in figure 1, 0.23% of time pressure was above 200 mbar and 0.97% above 150 mbar.
- Figure 2 displays flow temperature distribution for DPF's upstream. It can be obviously observed that 9% of total working-time temperature is above 400 °C and 14% above 350°C.

Eilan an anti-mathan	Excellent 🗆	Good ■
Filter operation status	Maintenance required □	Failed□